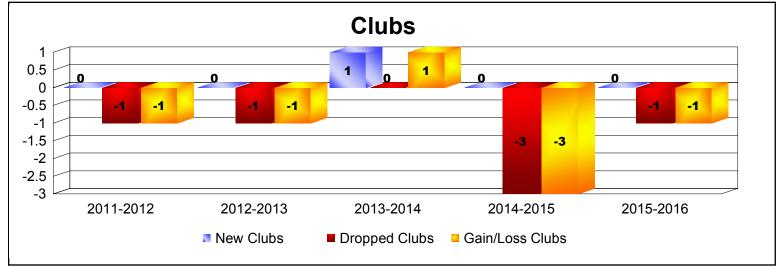
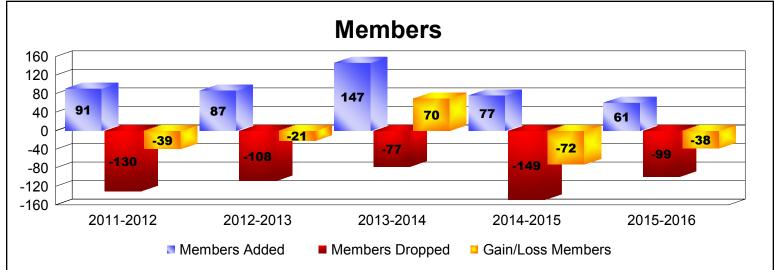
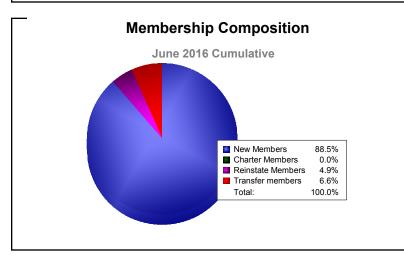
District 40 S

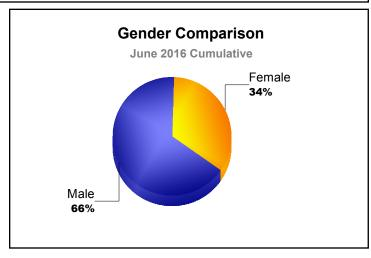
As of June 2016 Cumulative

Year	New Clubs	Dropped Clubs	Gain/ Loss Clubs	New Members	Charter Members	Reinstate Members	Transfer Members	Total Member Added	Total Members Dropped	Gain/ Loss Members
2011-2012	0	-1	-1	71	0	8	12	91	-130	-39
2012-2013	0	-1	-1	74	0	4	9	87	-108	-21
2013-2014	1	0	1	67	65	9	6	147	-77	70
2014-2015	0	-3	-3	67	0	2	8	77	-149	-72
2015-2016	0	-1	-1	54	0	3	4	61	-99	-38
Average	0	-1	-1	67	13	5	8	93	-113	-20









MBR0065 Page 1 of 1 9/15/2016 10:46:25AM